

U.S. SH & WILDLIFT SERVICE



# Asian Carp

#### SUPRESSING DISPERSAL WITH HARVEST

(D. Glover, J. Garvey, and M. Brey)











- Background
- Modeling & Data
- Harvest as a control option
- Generality







## **Control Options?**

#### • Space, the scary frontier

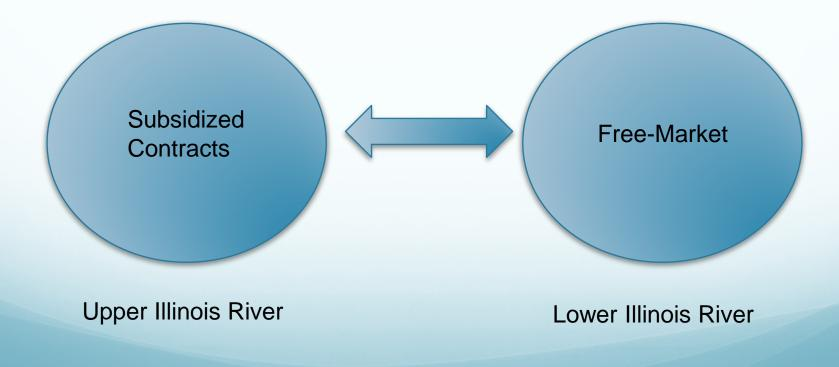






# **Control Options**

- Harvest is most immediate
- Will this and other control options work?







# Marketing



#### Export







## Marketing



#### Acceptance?





## Fishing capacity in US









# Modeling

- What is our ultimate goal?
- How much fishing?
- What sizes?
- Where do we fish (space)?

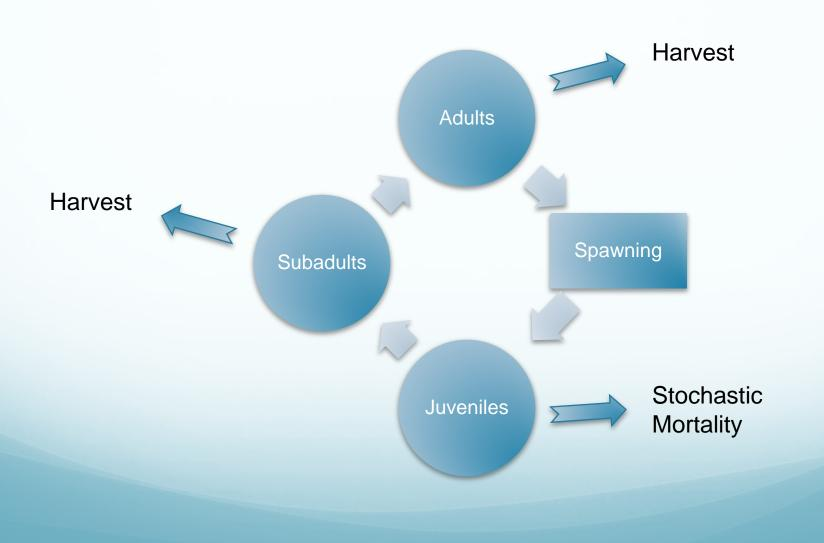








### "MSU" model







## "MSU" model

- In press, "Fisheries"
- Exploitation rate of 70% annually necessary
- All stages (sizes of Asian carp)
- Limitations
  - What is our "real" goal?
  - Realistic stochastic recruitment
  - Specific pools/fishing patterns
  - Immigration
  - Compensatory feedbacks





# Modeling Summit







# Modeling Summit

 Agreed that the MSU model is sound – add improved parameters...probably won't change results







# Modeling Summit

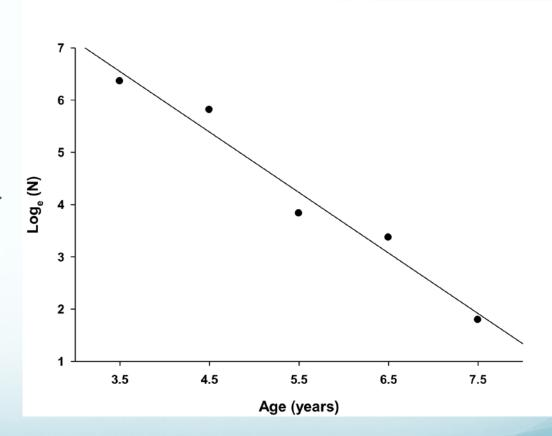
- Goal: Dispersal prevention
- Spatially explicit
- Portable
- Data!
  - What we need to collect...
  - Population parameters
  - Density
  - Movement
  - Harvest/control patterns







- Focus on Illinois River
  - Population parameters –
    - Commercial fishery plus our sampling



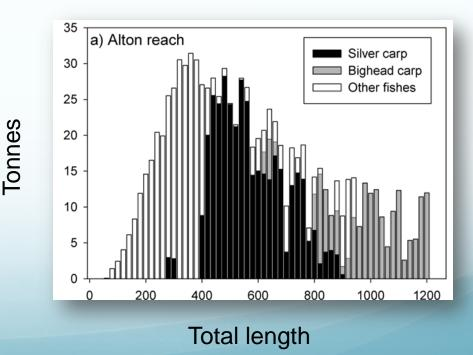






#### Density

- Acoustics (split-beam; side-looking)
  - 2011, 2012, 2013
- Electrofishing and mark-recapture







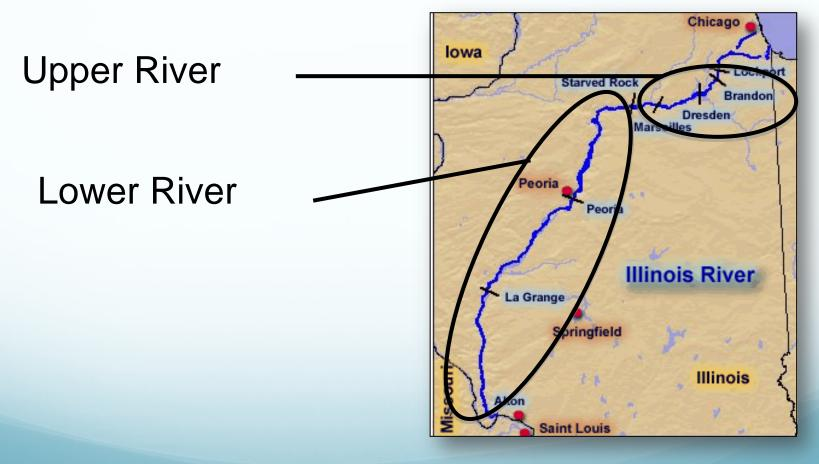
- Immigration, emigration, intrariver
- 2011- High water, high movement
- 2012 Low water, low movement
- 2013 Intermediate...







• Harvest "experiments"







## Harvest – Upper River



- > 0.5 million pounds out of the non-commercial reaches for 2012
- Focused on Marseilles
- Evaluated change in populations with tagged fish





## Harvest – Upper River

Reach	Bighead carp (N)	Silver carp (N)	Grass carp (N)	Total harvested	Total AC (lbs)
Dresden	76	13	1	90	644
Marseillies	12,126	8,744	75	20,945	329,623
Starved Rock	4,358	19,875	223	24,456	238,177
Total	16,560	28,632	299	45,491	568,444





## Harvest – Upper River

- Releases
  - 279 bighead
  - 34 silver
- 49% returned by fishers
- 76% exploitation rate (very efficient fishing)
- But....







### Harvest – Lower River



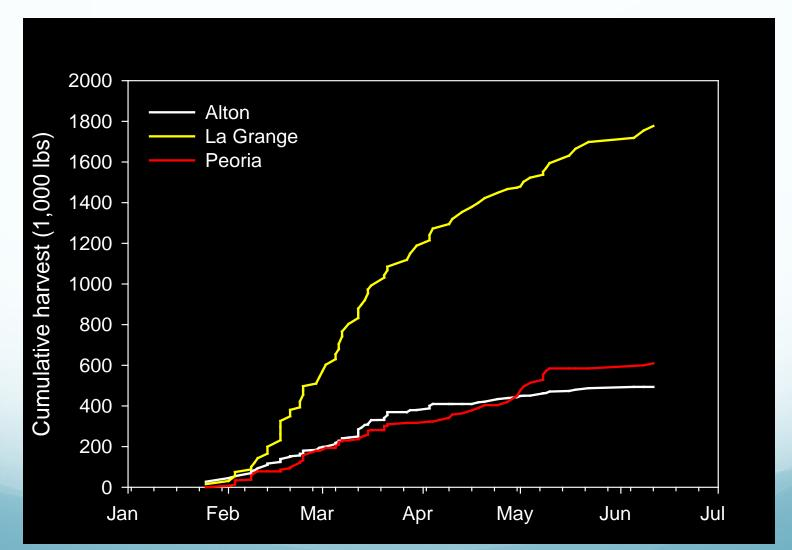
• "Lower" river

- Fishing experiment in spring 2012
- Response via standard sampling





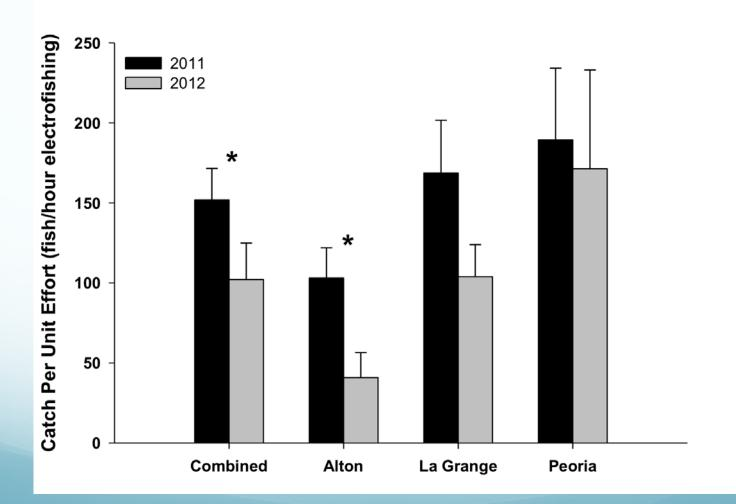
### Harvest – Lower River







### Harvest – Lower River





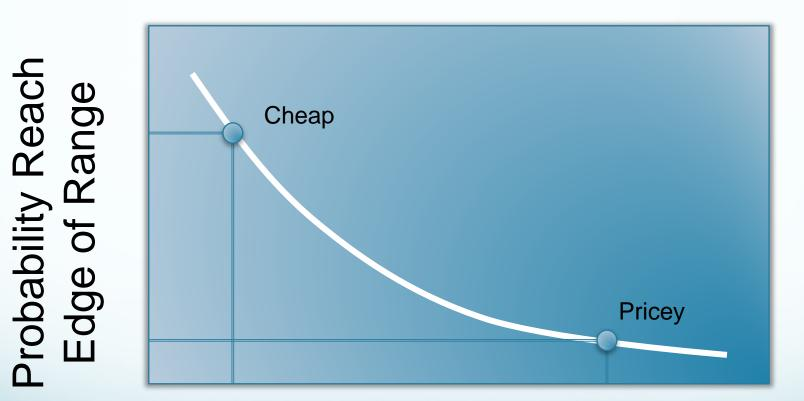


## Harvest- Lower River

- Skewing toward males (14% more than females)
- No apparent recruits from 2011 & 2012 (and few from 2010)...
- THIS is the time for fishing to be amped up for control



## **Model Hopes**



**Fishing Effort**